

9-505-038

REV: JULY 28, 2010

ELIE OFEK

Product Team Cialis: Getting Ready to Market

It was early 2002, and Mark Barbato, the executive director and global product team leader for Cialis, knew he faced a daunting task: launching a medicine for the treatment of male impotence in a market with an established leader—Viagra. Not only had Viagra been generating over \$1 billion in sales annually for its parent company Pfizer for three consecutive years, but it also enjoyed the highest brand recognition of any other pharmaceutical drug in the world.

Despite the huge success of Viagra, Barbato and his team were very optimistic about the future prospects for Cialis (active ingredient is tadalafil). The innovative new drug, developed through a joint venture (Lilly ICOS LLC) between Eli Lilly, the pharmaceutical giant, and ICOS, a young biotech upstart, showed promising clinical results. At an upcoming prestigious urology conference, to be held in the spring of 2002, medical investigators would present data showing that a 20mg oral dose of Cialis improved the ability of up to 81% of men suffering from male impotence to respond to sexual stimulation over an extended period of time, even 36 hours after taking the drug. Since Viagra's effect lasts approximately four hours after dosing, the new treatment offered such men a significantly greater window of opportunity to choose the right moment of intimacy. Furthermore, the body's ability to absorb Viagra was diminished when the drug was taken during or after a high-fat meal, potentially leading to slower onset time.² In contrast, the absorption of Cialis was not affected by food intake. Cialis demonstrated a generally favorable safety profile, similar to that seen with Viagra. Both drugs were not to be taken in conjunction with nitrates, which may be given to treat select heart problems. The incidence of visual irregularities, a side effect of Viagra, was notably rare for Cialis.³

Following Cialis's successful phase III clinical trials, a new-drug application (NDA) was submitted to the U.S. Food and Drug Administration (FDA) on June 28, 2001, and a similar application was filed in July with the European Agency for the Evaluation of Medicinal Products. With the approval process taking an average 12-18 months in both jurisdictions, the Lilly ICOS LLC board members, comprising both Lilly and ICOS top management, were hoping for a launch in 2002. In preparation for the launch, a brand council was scheduled for January 18. The brand council would bring together top Lilly marketing representatives from around the world, all eager to learn how Cialis would be differentiated from the competition and how they should promote the new drug once it was approved. With the meeting less than two weeks away, the global marketing director for the Cialis product team, Rob Brown (from Lilly), and Leonard Blum, vice president of sales and marketing at ICOS, had their work cut out for them. They had to come up with a strategy that would guide all

Professor Elie Ofek prepared this case. HBS cases are developed solely as the basis for class discussion. Cases are not intended to serve as endorsements, sources of primary data, or illustrations of effective or ineffective management.

Copyright © 2004, 2006, 2009, 2010 President and Fellows of Harvard College. To order copies or request permission to reproduce materials, call 1-800-545-7685, write Harvard Business School Publishing, Boston, MA 02163, or go to http://www.hbsp.harvard.edu. No part of this publication may be reproduced, stored in a retrieval system, used in a spreadsheet, or transmitted in any form or by any means—electronic, mechanical, photocopying, recording, or otherwise—without the permission of Harvard Business School.



¹ Cialis is a trademark of Lilly ICOS LLC. Viagra is a trademark of Pfizer, Inc.

² Lower peak blood levels can also result. The regulatory guidelines used to determine the presence or absence of a food interaction (for package inserts/labels) are based on a very specifically defined high-fat meal.

³ "Giving Viagra a Run For Its Money," BusinessWeek, October 23, 2000.

future marketing activity. In particular, they had to clearly identify a target market for the drug and a way to position it against the competition. Brown and Blum were contemplating three possible approaches: Cialis could either follow a "niche" strategy, whereby a specific and relatively narrow segment would be identified and targeted; it could follow a direct "compete" strategy and go head-to-head with Viagra's positioning; or it could follow a "beat" strategy and try to come up with a differentiated positioning that would allow it to pursue a broad market.

ED—A Treatable Medical Condition

When Pfizer created a little blue pill called Viagra, it produced a widely used oral treatment for a medical condition rarely discussed in public—male impotence, or erectile dysfunction (ED). For men who suffer from ED, the process by which increased blood can flow to tissue necessary for attaining an erection is impaired. Most cases of ED are associated with another medical disease, certain medications, or lifestyle factors such as smoking or excessive alcohol consumption. (Primary morbidities linked to ED are shown in **Exhibit 1**.) The nature and incidence of these diseases tend to produce a strong age correlate with the ED condition. As for psychological factors, such as stress and depression, experts believe they account for roughly 20% of ED cases. An estimated 30 million men in the United States and 150 million worldwide experience chronic ED. Furthermore, the National Institutes of Health estimates that as many as 50% of all men between the ages of 40 and 70 experience some form of ED.⁴

Viagra (active ingredient is *sildenafil citrate*) temporarily inhibits the phosphodiesterase type 5 (PDE5) enzyme that normally interferes with the increased blood-flow process necessary for attaining an erection. Viagra is a prescription medication, in the form of 25, 50, and 100mg tablets, that can be taken up to once daily. It has a 30-minute to one-hour onset time (time from taking the pill until it becomes effective) and requires sexual stimulation for it to produce an erection. Viagra's half-life was three to five hours.⁵ Pfizer studies indicated that Viagra improves erection in approximately 80% of men who suffer from ED. Viagra is not safe to take with nitrates used to treat certain heart conditions and has a list of common side effects. These include facial flushing, headaches, indigestion, and blue-tinted vision. In the United States, Viagra costs around \$10 per pill at retail (when no coverage from health insurance is provided).⁶

Viagra's Launch

Viagra had a notably successful launch. A total of 600,000 prescriptions were filled in the first month (April 1998), and its brand name immediately became the common noun for the symptom it said it would treat—erectile dysfunction.⁷ Its recognition far transcended the circles of ED patients. It quickly mushroomed into a cultural phenomenon, becoming the subject of dinner-table conversations and late-night television comedy (see **Exhibit 2** for examples of how Viagra was portrayed in popular magazines). When Pfizer introduced Viagra, it used Bob Dole, a 75-year-old, well-known former politician, to support Viagra on TV. The Bob Dole ads urged men with ED to have checkups. For many older people, Dole emerged as a hero who displayed a rare combination of

⁴ "Urology Channel," Business Wire, May 21, 2001.

⁵ A drug's half-life measures the time it takes for the drug's concentration in the blood stream to reach exactly one-half of its initial concentration and is a common metric for the duration of effectiveness. Package inserts contained information on a drug's half-life.

⁶ "The New Era of Lifestyle Drugs," BusinessWeek, May 11, 1998.

⁷ BrandEra.com, from "How Viagra Revived After a Cold Shower," *BusinessWeek*, August 20, 2000, http://www.brandera.com/digests/00/08/23.

determination, courage, and humor. In a 1998 interview on CNN's "Larry King Live," Dole revealed he had taken part in clinical trials for Viagra to treat the impotency resulting from the removal of his cancerous prostate in 1991.8

Six months after Viagra went on the market, however, things turned sour. The FDA received reports of 130 deaths of patients taking Viagra; over half of the incidents were cardiovascular related. Prescriptions plummeted immediately. Pfizer understood there had to be an orderly process to combat the legitimate safety fears. The first step was to retest the drug to assure policymakers and the public that Viagra would not place the user at risk. A follow-up study on Viagra's safety was conducted in Sweden immediately after the controversy erupted. Patients with both cardiovascular disease and erectile dysfunction took the drug in a carefully controlled test. Viagra was effective, while the heart attack rate was no greater for its users or the control group that was given a placebo. Pfizer made a concerted effort to communicate these findings to key decision makers and experts in the medical community. Pfizer then rolled out a \$53 million advertising blitz, and its sales force made close to 700,000 doctor visits to push the medication throughout 1999. The aggressive marketing turned around the downward spiral as sales that year topped \$1 billion.

Developing the Next ED Drug

It all began when ICOS, a small biotech start-up based in Bothell, Washington, was trying to develop therapeutically useful inhibitors of the phosphodiesterase family of enzymes. To achieve this goal, ICOS teamed up with Glaxo Wellcome, a large pharmaceutical company based in the U.K. After a few years of codevelopment, several potentially valuable compounds materialized. However, in the mid-1990s, the collaboration ended, leaving each party free to pursue the research and development (R&D) of PDE inhibitors independently. One specific molecule under development at ICOS, designated IC351, represented a structurally novel class of PDE5 inhibitors and in initial phase II trials showed it was effective at improving erections in men suffering from ED (provided they were sexually stimulated). Early experiments also indicated an onset time of 30 minutes and a half-life of over 17 hours, significantly greater than that of Viagra. Furthermore, IC351 was chemically narrowly targeted on the PDE5 enzyme, and it did not significantly inhibit other PDE enzymes, particularly PDE6. It was believed that inhibition of this enzyme was the reason for Viagra's blue-vision side effect. Encouraged by these results, ICOS initiated additional phase II clinical trials (see Exhibit 3 for a description of the required phases leading to FDA approval). ICOS management realized it was time to start thinking ahead. But while the company felt it had honed its R&D skills by this time, it had never taken any product to market. With no experience in FDA registration trials and no marketing capabilities, ICOS was once again in search of a partner.

The Lilly ICOS Joint Venture

Initially, there was a temptation to enter a royalty agreement and simply hand off IC351 to another company that would take full control of the final stages of testing and market launch. But George Rathmann, CEO of ICOS at the time, had a different objective in mind. With several other drugs in advanced stages of development and trials, he realized that if ICOS were ever to become a self-sufficient biotech company, it would need to possess its own clinical development and marketing capabilities. This called for finding a partner company that would be willing to work with ICOS in a collaborative joint venture, sharing responsibilities and involving ICOS personnel in key decision making. In the fall of 1998, after talks with several major pharmaceuticals, the ideal partner was found—Eli Lilly and Company.

⁸ Fred Brock, "A Dose of Sense from Viagra's Spokesman," *The New York Times*, June 4, 2000.

⁹ "How Viagra Revived After a Cold Shower," BusinessWeek, August 28, 2000.

At Lilly, forging successful partnerships with other firms was seen as a strategic capability worth cultivating. In the words of Sidney Taurel, chairman of the board, president, and CEO of Lilly: "Successful alliances are more critical than ever to our strategy. We are working hard to be recognized as the pharmaceutical industry's premier partner by consistently creating value for our partners and for Lilly."10 The promising results IC351 had shown thus far, the committed management of ICOS, and its earnest desire to leverage Lilly resources made this a mutually attractive alliance. The Lilly ICOS LLC joint venture was signed on September 30, 1998, with a board of managers comprising four representatives from Lilly and four from ICOS. Profits from future sales of the drug in North America and Europe would be split 50/50 between the two companies. 11 Soon after the signing of the agreement, a dedicated product team was formed (see Exhibit 4 for an organizational chart). The team had several immediate challenges. On the medical side, phase II human trials needed to be completed, and phase III human trials had to be carefully designed and carried out. These trials would give the team a better understanding of the medical effects of the drug on ED patients and more clearly define its safety profile. On the marketing side, though completion of these clinical phases was not expected anytime soon, there was a sense of urgency with respect to the need for conducting market research. Given Lilly's resources, it would lead this endeavor. ICOS, though fully taking part in all key decisions, would gradually ramp up its marketing presence on the team, using Lilly as a "scaffolding" upon which to build its own marketing competence.

Marketing Competence at Lilly

In the mid to late 1990s, Lilly had essentially rethought the way marketing should be integrated into product development and introduction. Several reasons contributed to this shift. First, many of the big pharmaceutical companies were embracing a high-risk high-return strategy, with product development efforts concentrated on finding the next big blockbuster drugs. Lilly was particularly focusing on the discovery and development of innovative drugs (i.e., "first-"or "best-in-class" vs. "me-too" alternatives). Also, CEO Taurel specifically instructed his Lilly employees not to bother with any drug unlikely to top \$500 million in annual sales. 12 Second, alongside spending on finding cures for chronic and life-threatening medical conditions (such as cancer, cardiovascular diseases, and high cholesterol), industry resources were increasingly being allocated to the development of "quality-of-life" medicines. Such drugs treat chronic conditions that are not life threatening or severely debilitating (such as male baldness, male erectile dysfunction, female sex disorder, or skin rejuvenation) and are hence typically not covered by most health plans. For these drugs, marketing's role in identifying attractive market segments and convincing both doctors and patients to embrace them was of great importance and could build on Lilly's strategy of innovation. Third, the FDA revised the rules on prescription drug promotion in 1997. This facilitated direct-to-consumer (DTC) advertising and particularly affected the ability of pharmaceutical companies to use TV media to influence the demand for their offerings beyond the traditional detailing of doctors. ¹³ After only four years the results were quite dramatic. Studies showed that nearly a third of all adults initiated discussion with their doctors about drugs they saw advertised on TV, with 44% of those adults then receiving a prescription.¹⁴

¹⁰ http://alliances.lilly.com/ (Lilly website).

¹¹ Profits in all other regions were to be retained by Lilly, after a royalty was paid to the joint venture.

¹² "Eli Lilly: Life After Prozac," BusinessWeek, July 23, 2001.

¹³ Detailing sessions are visits to doctors' offices by sales reps to give physicians information about the appropriate use, efficacy, dosage, side effects, contraindications, and studies regarding new and existing prescription drugs.

¹⁴ "Pushing Prescription Drugs," CBS News Healthwatch, November 30, 2001.

GMSO

As a result of the above trends, Lilly management made a conscious effort to get marketing much more involved in the product development cycle, while taking care not to run afoul of the company's ethical and regulatory obligations. To facilitate this process, a separate body within the firm, called the Global Marketing Sales Organization (GMSO), was set up. GMSO had three subfunctions-Global Marketing Planning (GMP), Global Market Research (GMR), and Global Marketing Sales Training (GMST). In the initial stage of new-product planning, when Lilly scientists would experiment with several chemical compounds that could potentially have medical benefits, GMSO had two roles. First, it would funnel ideas for research projects based on the ongoing input from sales reps visiting physicians and market needs identified by GMR. Second, for projects that seemed to have medical effectiveness in phase I and II clinical trials, GMP would forecast market potential to see whether these projects should be terminated or moved forward. Projects that looked promising would then be assigned a fully dedicated cross-functional product team, with medical, marketing, registration, and logistics functions. In this stage, phase III clinical trials would be completed, with the end goal of registering the drug with the FDA. Given that the results of trials would ultimately impact the medical claims that could be made about a particular drug, the product team's marketing function would be involved in the initial planning of these trials. But more importantly, its role was to translate the medical implications of the drug into future commercial success. In these more advanced stages of product development, GMSO personnel would act as consultants to the product team by providing marketing research resources and assistance in putting together five-year forecasts. GMSO would also conduct brainstorming sessions for the product team, called "deep dives." Mark Kershisnik, executive director of GMP, elaborated:

The pharmaceutical industry is in many ways about the marketing of negatives. By taking a drug, a person is reminded she or he has a problem, that something is wrong with them. It is important when thinking about how to take a drug to market to be cognizant of possible scenarios that involve physician, patient, public, or competitor reactions. Through the ongoing experience gained in the GMSO, we can help the product team effectively prepare for these scenarios and in many cases preempt them.

Affiliates

To effectively manage all promotional, sales, and after-sales activities worldwide, Lilly organized its efforts geographically by creating distinct affiliates with regional responsibilities. For Cialis, primary affiliates included the United States, five major countries in Europe, Canada, Australia, Mexico, and Brazil. Affiliates would get involved with a new drug through a series of "brand councils" held at Lilly headquarters in Indianapolis. The purpose of these meetings was to let the product team present its vision for the positioning and branding of the new drug and lay out key drivers of success. GMSO would prepare sales forecasts and provide a common reporting format for post-launch tracking. The brand councils allowed the affiliates to get a clear picture of how to maximize profits in their respective region and ensured all parties involved were aligned.

At any given time, affiliates would handle numerous Lilly drugs at various stages in the life cycle. Affiliates had dedicated resources and personnel and received budgets to reflect the level of activities for all the products (or brands) under their control. The affiliates enjoyed a certain degree of flexibility to manage their budgets across the portfolio of drugs. Chad McBride and Ryan Ranck, senior members of GMP assigned to Cialis, explained: "An affiliate could not simply decide to not carry an assigned product and was generally committed to the success of all products. However, the exact amount of spending, the allocation of salespeople, the choice of sponsorship events [e.g., local symposia and conferences], and management time were discretionary across products. This meant

that if a product team was able to do a more convincing job in the brand councils, their brand was likely to get a higher priority with the affiliates."

In the case of Cialis, the joint venture's management would have tighter control of the total budget allocated to the territories in which profits would be shared between Lilly and ICOS. In addition, given that the U.S. market was recognized as being particularly important, the U.S. affiliate brand team, headed by Matt Beebe, was made an integral part of the product team's marketing function.

Understanding the ED Market

It was evident to the product team that a prerequisite for a successful launch was solid up-front market research, even if such a launch was three or four years down the road. One of the first challenges the product team faced was coming up with a name for the new drug. Brown, the global marketing director, advocated a neutral name that did not convey any strong connotations, so that a brand meaning could later be molded into the product once the team understood the market better. After testing numerous alternatives, checking for potential negative associations in many languages and ensuring no trademark conflicts, the name "Cialis" was chosen.¹⁵

Physicians

It seemed natural to begin with a preliminary understanding of how physicians viewed ED treatment. In early 1999, a preliminary conjoint study was performed with 350 doctors, with a roughly even split between urologists and primary-care physicians (PCPs). Across both sets of doctors, the study revealed that *efficacy* (the fraction of patients for whom the drug would be effective) was the most important attribute, followed by *safety*. These two attributes accounted for a relative importance of roughly 70%. The *duration* attribute (indicating how long one dosage of the drug can improve ability to achieve an erection) was noted by the respondents to have a relative importance of less than 10%. If

To get a better sense of attitudes toward the treatment of ED, a set of interviews was conducted with physicians at several medical conferences. The interviews revealed that knowledge about ED varied between urologists and PCPs. As expected, urologists were quite familiar with the medical causes and incidence of ED and were comfortable talking about it with patients. PCPs, however, were a different story. The interviews revealed that the majority of PCPs would not feel comfortable discussing sexual problems with their patients during yearly checkups. This was true even if the individual suffered from one of the diseases associated with ED (see **Exhibit 1**) and hence was at higher risk of incurring erectile disorders. Many expressed apprehensions about prescribing a drug like Viagra to patients who had entrusted them with their health, citing the recent deaths associated with the use of Viagra. The inability to perform sexually was secondary in their opinion to the potential risks arising from the drug. Of those that did prescribe medication for ED, close to 90% said

¹⁵ Interestingly, most pharmaceuticals use the generic drug name prior to FDA approval (for example, Viagra was publicly referred to as *sildenafil citrate* prior to FDA approval). But "Cialis" would be used by Lilly and ICOS to refer to their product throughout the later stages of the clinical trials and approval process (and not referred to by its generic name of *tadalafil*).

¹⁶ Primary-care physicians care for the general health needs of their patients. They coordinate referrals to specialists and arrange for applicable testing and hospitalization when necessary. Primary-care physicians are trained in internal medicine (diagnosis and treatment of the adult population), pediatric medicine (diagnosis and treatment of children and adolescents), or family practice medicine (diagnosis and treatment of both adults and children).

¹⁷ Results from the conjoint study were transformed so that the importance of each attribute was given as a percentage. The other attributes in the study related to *onset time* and *side effects*.

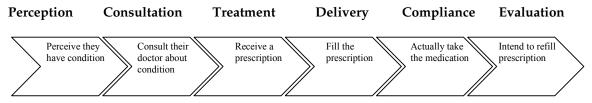
the patient had initiated the request for the drug. These doctors also confessed they would typically not proactively follow up on the drug's success.

Patients

Though Cialis would definitely be a prescription drug, Brown pushed for a better understanding of the ED patient perspective. As a result, in June of 1999 GMR undertook a six-month study to explore how consumers in the United States and Europe (France, Germany, Italy, Spain, and the United Kingdom) viewed ED and its treatment. To do so, a screening survey was administered to 32,644 patients visiting their PCPs (across all countries). Of the original sample, 28,022 replied they did not suffer from ED, 2,450 reported suffering ED but had not sought treatment, while the remaining 2,172 sought treatment for their condition. The screening phase revealed some interesting statistics on ED prevalence by age and country and other demographic information (see Exhibits 5 and 6). As expected, the prevalence of ED increases with age. In all countries the average ED patient was in his 50s, with over 80% having a sexual partner. The U.S. ED patients seemed to be more highly educated than in other countries.

To gain a deeper understanding of the drivers of consumer behavior, a follow-up questionnaire was then administered to those screened to have ED. The first set of questions aimed to establish how individuals who perceived they had ED progressed through the six stages (or nodes) of dealing with their condition, through what Lilly marketers termed the "Health Care Transaction Model" (HCTM) (see **Figure A**). Each node in the model represents the fraction of patients from the node above to have continued to the current stage of the model.

Figure A Health Care Transaction Model



Source: Lilly ICOS.

The results revealed that fewer than half of those who perceived they had ED consulted a physician and that the type of physician consulted varied by country (Exhibit 7a). A variety of factors were found to influence ED patients to seek treatment (Exhibit 7b), with spouse or sex partner the most highly cited. Probing on the barriers to seeking treatment revealed that different reasons figured prominently depending on age (see Exhibit 8). In particular, younger men expressed higher levels of embarrassment in talking about the condition and were waiting for it to go away, while for older men the belief that this was a normal phenomenon of aging seemed to create a reluctance to seek treatment. According to the study, for those who did seek treatment, Viagra was the most commonly suggested medication. Most patients filled the first prescription they received (see Exhibit 9 for information on the location and payment for the prescription).

The level of satisfaction with Viagra, among all those who had tried it, was measured. The results, presented in the table below, revealed that a substantial percentage of males were not entirely satisfied with Viagra.

Table A Satisfaction with Viagra

| Satisfaction Level | U.S. (%) | France (%) | Germany (%) | Italy (%) | Spain (%) | U.K. (%) |
|----------------------|----------|------------|-------------|-----------|-----------|----------|
| Very satisfied | 24 | 23 | 27 | 28 | 29 | 23 |
| Somewhat satisfied | 34 | 49 | 57 | 51 | 37 | 36 |
| A little satisfied | 19 | 20 | 14 | 16 | 14 | 11 |
| Not at all satisfied | 23 | 8 | 3 | 5 | 19 | 30 |

Source: Lilly ICOS.

Future intent to use Viagra was broken down into three groups based on past usage behavior: *Viagra current users, Viagra dropouts* (used Viagra at least once in the past but discontinued usage), and those who had *never used Viagra*. In the United States, 91% of current Viagra users expressed high/very high intent to continue taking the drug in the future, 46% of Viagra dropouts reported high/very high intent to use the drug in the future, and only 39% of those who never tried Viagra reported intent to ask for it in the future. The trend was similar in other countries.

The second set of issues in the survey explored more directly how the end patient would value Cialis. Respondents first gave their relative importance for four different attributes associated with an ED drug. The results were broken down by Viagra usage (see **Exhibit 10**). In addition, subjects were asked for their interest in trying Cialis in the future (based on the drug's written profile). The relatively high willingness to try Cialis across countries (see **Table B**) was encouraging.

Table B Interest in Trying Cialis (%)a

| | U.S. | France | Germany | Italy | Spain | U.K. |
|----------------------|------|--------|---------|-------|-------|------|
| Viagra current users | 90% | 97% | 97% | 58% | 70% | 100% |
| Viagra dropouts | 84 | 68 | 89 | 52 | 70 | 100 |

Source: Lilly ICOS.

^aPercentages represent respondents who agreed or strongly agreed with the statement: "I am willing to try this new drug." Written profile described Cialis as having a 30-minute onset time, allowing a 24-hour window of opportunity, and that it could not be taken with nitrate.

The extensive survey was also complemented by more qualitative input. Mark Blakely, who was managing GMR's involvement with Cialis, helped the product team conduct a series of 45-minute in-depth interviews with ED patients. Even though half of those interviewed were current Viagra users and half non-Viagra users (with a mix of Viagra dropouts and those who never tried the drug), Blakely was struck by the common "downward spiral" dynamic characterizing the ED condition:

The interviews revealed that in most ED cases, when a man first experiences inconsistent ability to perform sexually, there is feeling of personal embarrassment. If the condition persists, the individual often begins questioning his role in the relationship, accompanied by a sense of unfairness to the female partner; the relationship may become strained. Over time, not only does the ED patient feel insecure and detached from his partner, but his self-identity suffers. This causes him to question his role in other contexts of his life, including his interactions with friends or even colleagues at work. Thus, what started as a relatively noncritical physical condition spirals into a psychological anxiety problem considerably affecting the individual's

identity and even his sense of place in the world. Clearly, there appeared to be more associated with ED than a sufferer's inability to get an erection.

Partners

Given that the vast majority of men with ED reported they were in a relationship (see Exhibit 6), market research was also conducted on ED partners. A set of 104 in-depth interviews was carried out with women married to ED sufferers between the ages of 35 and 65. Care was taken to select a roughly even split between those with a male partner who had used Viagra and those who had not yet consulted a doctor about the condition. A common aspect of partners' responses across countries was the lack of information on ED prevalence and the potential reasons for its occurrence. Some women believed that ED was caused by stress, particularly work-related stress. Others recognized medical conditions (predominantly diabetes) as the cause. Several interviewees felt that they were the main cause for their husband's ED, because they felt they were no longer attractive. As for the outcome of their male partner suffering from ED, most women reported less physical intimacy of any kind. This included less hugging and less kissing. Their relationship was described as more tense since the time their partner had begun showing signs of ED. For most couples, joint discussions of ED were uncomfortable and "off limits." Partner knowledge of Viagra was largely passive, with the two most common sources of information being media reports and word of mouth. (The type of information women received in each medium is summarized in Table C.)

Table C Partner Knowledge of Viagra by Source

| Media Reports | Word of Mouth |
|--|--|
| Focus on "scares," such as reports of men dying of heart attacks after taking Viagra | Jokes |
| Viagra associated with use by older men | Sensationalistic stories (such as men being sexually stimulated for three hours) |
| | Image of Viagra as a "playboy" drug |

Source: Lilly ICOS.

The study also revealed that partners' satisfaction with Viagra was mixed. Virtually all women acknowledged inconveniences with the drug, as reflected in the following statements:

- "My partner must awkwardly ask me if he should take the pill."
- "Once my partner takes the Viagra tablet, I no longer feel I can refuse having sex."
- "Because my partner must ultimately take the tablet, I usually don't initiate sex."

Despite these grievances, most women preferred their male partner take Viagra than nothing at all. In terms of its role in the HCTM (see **Figure A**), partner impact was discovered to be high in the perception phase (helping men recognize they suffer from ED), moderate in prompting one's partner to consult a doctor and seek treatment, and very low in the delivery and compliance nodes of the model. Partner impact started rising again in the evaluation stage, by partners encouraging their spouses to persist with treatment.

Dan Lockhart, a senior researcher with GMR, complemented the partner study by conducting an extensive survey of academic literature on the sexual habits of couples. He discovered that the frequency of sexual activity was significantly higher on weekends than weekdays and typically occurred at night. Furthermore, it was well established that conjugal functioning was an important aspect of people's lives during retirement.

Recent Competitive Developments

As the Cialis team was moving forward quickly in terms of clinical trials, the FDA submission, and marketing research in preparation for the launch, its competitors were not sitting idly. Pfizer kept aggressively promoting Viagra, and a new competitor, Bayer, was on the horizon (see Exhibit 11 for selected financials for these companies). The Cialis product team, with the help of GMR, closely monitored these competitive forces.

Pfizer—Pumping Up the Marketing Machine

With drugs like ED-treatment Viagra and cholesterol-fighter Lipitor, Pfizer set an industry record in 2000 as eight of its products generated sales of more than \$1 billion each (see Exhibit 12). Even so, Pfizer had been steadily expending more R&D resources. In 2002 the company announced plans to invest \$5.3 billion in R&D, up from the \$4.8 billion spent in 2001. 18 But Pfizer was also known for its marketing prowess, in particular, its fierce and sustained marketing campaigns post launch. Pfizer employed the largest sales force in the industry, boasting 30,000 salespeople worldwide visiting doctors and transferring information about its products.¹⁹ With a philosophy that convincing doctors of the safety and efficacy of drugs often comes down to poise and aggressiveness, Pfizer often hired ex-soldiers, former Army officers and West Point graduates, to its sales force.²⁰ In addition to the detailing of physicians by salespeople, direct-to-consumer advertising was an important part of Pfizer's communication mix. On Viagra alone, Pfizer was reported to have spent \$108 million in 2000 on advertising. ²¹ While early ads featured Bob Dole as a well-known and respected figure advocating the drug, recent ads took a far more vigorous tone. In the fall of 2001 Viagra TV ads featured Mark Martin, a well-known NASCAR race driver now in his 40s. The ads showed Martin's #6 Viagrasponsored Taurus zooming on the track and urged men to visit their doctor and see if a "six-pack" free sample of Viagra was right for them. Pfizer had also begun running print ads in national news magazines featuring the female partner. One such ad, with a close-up of a couple in their 30s or 40s, suggested that if there has been a decline in sexual activity, it may be the result of underlying health conditions. The ad prompts the female partner to have her male partner see their doctor. The ad reminded the reader that Viagra is a proven treatment by emphasizing in bold letters that 9 million men have used the drug. It also gave a toll-free number and Viagra's website address for obtaining more information.²²

Viagra sales reached nearly \$1.5 billion in 2001, with gross margins of 90%. Coincidentally it was found that for every million patients who asked for Viagra, approximately 30,000 had untreated diabetes, 140,000 had untreated high blood pressure, and 50,000 had untreated heart disease.²³

¹⁸ Pfizer fourth-quarter earnings release, January 23, 2002.

¹⁹ Pfizer 2000 annual report.

²⁰ "Science and Savvy," Forbes Magazine, January 11, 1999.

²¹ Justin Gillis, "2 New Drugs to Compete with Viagra; Companies See Untapped Market," *The Washington Post*, August 12, 2001.

²² Time Magazine, February 2001.

²³ Fred Brock, "A Dose of Sense from Viagra's Spokesman," The New York Times, June 4, 2000.

Beyond the raw data on overall Viagra sales (see **Exhibit 13** for quarterly sales by country), GMR also tracked the makeup of these sales over the three-year period since Viagra's launch by analyzing data from a sample of pharmacies. It was discovered that the average prescription size in 2001 was 6.5 tablets and that prescriptions were refilled on average every 55 days. That said, one year after initiating treatment, only about 25% of patients were still using Viagra.

Levitra from Bayer

In November 2000, the German pharmaceutical giant Bayer released results of phase II clinical trials for its own ED drug, Levitra.²⁴ The drug proved to be very effective at lower dosages than Viagra (as low as 5 and 10mg). Bayer also designed trials to focus on showing good results in diabetic men, considered a hard-to-treat segment. The duration of Levitra's effect, however, was roughly the same as that of Viagra's (with a half-life of four to six hours).²⁵

In addition, Bayer conducted market research and reported that 76% of ED patients surveyed claimed they would be interested in a new treatment (other than Viagra) that works reliably. Encouraged by these results, Bayer began thinking about commercialization. While in Europe Bayer had very good marketing coverage, its U.S. presence was relatively weak; the U.S. sales force had only 1,250 representatives. Given the huge importance of the U.S. market to the success of Levitra, a marketing partnership was explored. After months of talks with several companies, in November 2001 Bayer signed a copromotion agreement with GlaxoSmithKline (the newly formed Anglo-American pharmaceutical giant). ICOS management viewed this agreement with considerable irony, given that Glaxo had decided not to pursue the ED market several years earlier.

As 2001 had been a disappointing year for Bayer, with a 2% decrease in total sales and a first-ever net quarterly loss,²⁹ the company was hoping that Levitra would boost its bottom line after a string of failures with other drugs.

Getting Ready for the Launch

The success of Cialis was important for both parent companies. For Lilly, the expiration of the Prozac® (fluoxetine HCI) patent in August of 2001 (three years ahead of plan) was straining earnings, and for ICOS this would be the first drug to be launched after more than 10 years in existence. By late 2001, executives at both companies had been extremely content with the functioning of the joint venture. Lilly brought its experience and resources to the table, while ICOS brought the nimbleness and sense of urgency of a start-up. Product team leader Barbato was particularly pleased with the efficiency of collaboration; the interface was managed seamlessly, with no duplication of effort nor any sense of time squandered due to the dual company involvement. In fact, the NDA submission for Cialis (following completion of phase III trials) was done in record time from Lilly's standpoint. Paul Clark, current CEO of ICOS, was pleased with its ability to gradually hire marketing personnel, who

²⁴ In the fall of 2002 Bayer and GlaxoSmithKline announced the selection of Levitra (active ingredient is *vardenafil hydrochloride* [HCI]) as the global trade name for *vardenafil (Reuters News,* September 23, 2002).

²⁵ Bayer press release, June 1, 2001, and pharmaceutical report, February 15, 2002 (School of Pharmacy, University of Washington).

²⁶ Bayer press release, June 1, 2001.

²⁷ "Why Bayer Turned to a Giant: As A Marketing Partner, GlaxoSmithKline will Ensure that Vardenafil Succeeds," *Med Ad News*, February 1, 2002.

²⁸ GlaxoSmithKline press release, January 2002.

²⁹ "Bayer Reflects on 'Sobering' 2001, but Strongly Hopeful for 2002," Marketletter, March 18, 2002.

assumed important responsibilities in the global and U.S. teams. Clark declared that his company was "now at a point where we are perfectly prepared financially and operationally to bring products to market solely on our own." ³⁰

The collaboration also functioned exceptionally well in terms of working closely with the scientific community during the prelaunch period. ICOS and Lilly identified worldwide opinion leaders among urologists, psychologists, and other physicians with a focus on men's health-care issues. These physicians were convened as advisory boards. Their advice was sought on clinical development plans for the drug as well as how to position the drug in the marketplace. Medical experts with the team, as well as investigators themselves, also presented research findings at several key conferences.

The Challenges Ahead

As a big part of the medical activity associated with Cialis culminated in the application to the FDA in June of 2001, attention was now focused on the marketing challenges that lay ahead. In preparation for the upcoming brand council, Brown and Blum reviewed the results of the extensive market research conducted over the past two and a half years. Several issues needed to be resolved for the product team to be able to present a coherent strategy to the affiliates. First, it was important to agree on the patient target market. On the one hand, it seemed logical to consider Viagra usage status in any segmentation scheme. After all, someone who discontinued using that drug was probably dissatisfied with it for some reason or another. Given that by the end of 2001 there were an estimated 6 million to 7 million Viagra dropouts in the U.S. (compared to 3 million Viagra current users), this seemed fertile ground. On the other hand, age and comorbidities seemed potentially relevant as well. Furthermore, it was important to understand which product benefits to emphasize and how. Would the longer duration of Cialis be equally valued by all ED patients? Was the lack of interaction with high-fat meals important? Should the answer to these questions differ for Europe vs. the U.S.?

Second, given that the marketing budget for all affiliates was not unlimited, there was a need to understand the relative emphasis to be placed on physicians vs. patients. Without doctors signing for Cialis, no patient would realistically be able to get hold of it. Yet, given that Cialis was considered a "quality-of-life" drug, it was becoming clear that doctors alone might not hold the key to success. Even if the correct balance between these two parties was found, should the same benefits highlighted to doctors also be highlighted to men suffering from ED? Kershisnik (executive director, GMP) also prompted consideration of the role, if any, partners should play in the marketing of Cialis. Some, like Beebe, the U.S. brand leader, saw a potential risk in alienating men if too many messages were directed to partners.

Third, there were competitive pressures to take into account. While clinically both drugs were well tolerated by patients (despite the much longer half-life of Cialis), Brown estimated that Viagra would take full advantage of its nearly five years of being tried and tested. With Viagra years past its initial "death-scare" episode, it was not clear how easy it would be to convince doctors to switch. Recent discussions with many primary-care physicians revealed a certain degree of contentment with Viagra. The drug enabled many men to have sex, did not linger in their body, and hence could be considered a reasonable solution to the medical problem.

Given the similarity of the product profile of Levitra to that of Viagra, some industry observers predicted Bayer would go for a niche strategy by targeting diabetic patients with ED.³¹ At any rate,

³⁰ The Wall Street Transcript, October 12, 2001.

³¹ Based on a quote from Helge Wehmeir, president and CEO of Bayer Corp., in *Drug Store News*, February 13, 2002.

Purchased for use on the Marketing Theory and Practice, at King's Business School.
Taught by Yusuf Oc, from 17-Jan-2020 to 9-Mar-2020. Order ref F372391.
Usage permitted only within these parameters otherwise contact info@thecasecentre.org

the Cialis team was well aware of analyst predictions for a fierce marketing war between all three companies that would make ED drugs, in the United States at least, the most heavily advertised category of pharmaceuticals.³²

In addition to addressing the above issues, there were several other decisions to be made. There was a debate on whether Cialis should be priced higher than Viagra's \$10 per pill to reflect its longer duration, or lower, due to the fact that for the vast majority of ED patients the drug would not be fully covered by their health insurance plan (see **Exhibit 9a**). With respect to direct-to-consumer advertising, the central theme of TV ads that would be produced over the summer had yet to be decided. Should Cialis ads also have a sports-related theme? Should they feature celebrities? If so, which ones?

As Brown, Blum, and Beebe were getting ready to make their final recommendations to Barbato—and then to the Lilly ICOS LLC board—in advance of the January brand council, they likened their decision on how to position the Cialis brand to that of a baseball player stepping up to the plate: "We feel like we have just been handed the baseball bat, and, as the ball is getting closer, we have to decide whether to take the risk and try to swing for a home run or, at the other extreme, be more conservative and merely try to reach first base."

³² Justin Gillis, "2 New Drugs to Compete with Viagra; Companies See Untapped Market," *The Washington Post*, August 12, 2001.

Purchased for use on the Marketing Theory and Practice, at King's Business School.

Taught by Yusuf Oc, from 17-Jan-2020 to 9-Mar-2020. Order ref F372391.
sage permitted only within these parameters otherwise contact info@thecasecentre.org


Exhibit 1 Comorbidities Associated with ED

| Condition | U.S. (%) | France (%) | Germany (%) | Italy (%) | Spain (%) | U.K. (%) |
|----------------------------------|-------------|---------------|----------------|--------------|--------------|-------------|
| High blood pressure | 43 | 20 | 29 | 42 | 21 | 33 |
| High cholesterol | 43 | 19 | 35 | 31 | 20 | 20 |
| Enlarged prostate (not cancer) | 20 | 6 | 25 | 32 | 18 | 7 |
| Heart trouble (including angina) | 18 | 8 | 14 | 8 | 5 | 18 |
| Ongoing feelings of anxiety | 17 | 20 | 7 | 30 | 14 | 28 |
| Diabetes | 17 | 6 | 11 | 20 | 6 | 15 |
| Ongoing feelings of depression | 17 | 6 | 9 | 12 | 6 | 18 |
| Heart attack or heart surgery | 17 | 7 | 8 | 6 | 4 | 16 |
| Hardening of the arteries | 7 | 6 | 11 | 13 | 6 | 5 |
| Spinal cord injury | 3 | 10 | 1 | 2 | 9 | 5 |
| Prostate cancer | 2 | 2 | 1 | 3 | 1 | 1 |

Source: Internal Lilly ICOS document.

burchased for use on the Marketing Theory and Practice, at King's Business School.
 Taught by Yusuri Oc, from 17-Jan-2020 to 9-Mar-2020. Order ref F372391.
 age permitted only within these parameters otherwise contact info@thecasecentre.org

Exhibit 2 Reactions to Viagra in the Popular Media



Source: Image: Christian Kargle, Getty Images.



Source: Copyright 2002 Mick Stevens from cartoonbank.com. All rights reserved.

Exhibit 3 The Food and Drug Administration (FDA) Chart of Clinical Trials

The Food and Drug Administration (FDA) Chart of Clinical Trials

Initial Legislation

The foundation of the modern clinical trial process was enacted in 1938 with the Federal Food, Drug, and Cosmetic Act. This act required that drugs be proven safe prior to marketing. The manufacturers of drugs had to provide scientific proof of safety by submitting an Investigational New Drug (IND) filing prior to human trials, and a New Drug Application (NDA) before marketing new drug products.

Pre-clinical Trials

The IND must provide pre-clinical data of sufficient quality to justify the testing of the drug in humans. The drug approval process starts in the laboratory with pre-clinical trials. Studies using the compound in cell cultures, isolated tissues, and laboratory animals are conducted. This gives researchers a pretty good idea of what to expect in human trials. On average, only one compound in a thousand will actually make it to human testing. When the company receives FDA approval, the company moves the drug on to Phase I testing in human subjects. At this point, the compound has a one-in-five chance of eventually reaching the market.

Phase I Trials

The human subjects in the study are normally healthy volunteers. The sample is normally not more than 100 patients. The basic goal of Phase I is to determine how the drug is absorbed, distributed in the body, metabolized, and excreted. If the company moves on to begin Phase II trials, the drug's chance of eventually making it to market improves to just under 30%.

Phase II Trials

Phase II trials consist of small, well-controlled experiments that continue to evaluate the drug's safety and assess side effects. The drugs are given to volunteers (usually between 100 and 300 patients) who actually suffer from the disease or condition being targeted by the drug. Statistical end points are established for the drug that represent the targeted favorable outcome of the study. The current standard of cure for the medical condition can be used as a benchmark in setting the end point. A drug that moves on to begin Phase III testing has about a 60% chance of being approved by the FDA.

Phase III Trials

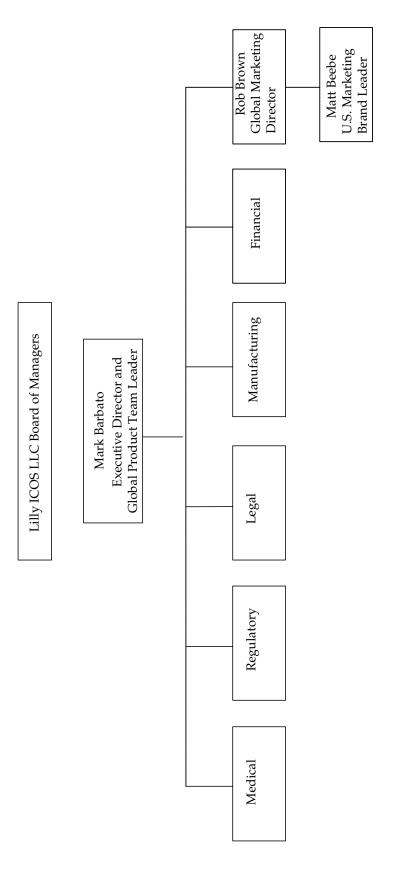
Phase III is intended to verify the effectiveness of the drug against the condition it targets. The study also continues to build the safety profile of the drug and record possible side effects and adverse reactions resulting from long term use. Phase III studies are tightly controlled, double-blind studies with a sample size of at least 1,000 patients. Normally two pivotal trials are required to ensure the validity of the studies. Assuming the drug reaches the desirable end point in Phase III trials the company will then file a New Drug Application. At this point the drug has better than a 70% chance of being approved by the FDA. Approval of the NDA averages 18-24 months. Upon approval, the company may begin to market and distribute the drug.

Cost of Clinical Trials

Estimates regarding the cost of pushing a drug through clinical trials range from \$350 million to \$500 million.

Source: Adapted from "Clinical Trials" published by U.S. Food and Drug Administration.

Exhibit 4 Organizational Chart—Product Team Cialisa



Global Marketing Sales Organization (GMSO) associated with product team Cialis:

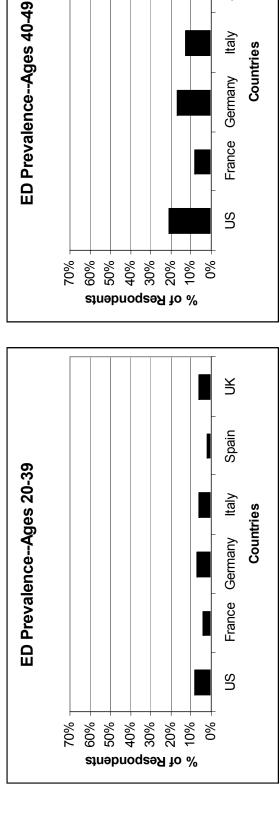
| lobal Marketing Planning (GMP) | Global Marketing Research (GMR) | Global Marketing Sales Tra |
|-------------------------------------|---------------------------------|----------------------------|
| Mark Kershisnik, Executive Director | Mark Blakely, Manager | |
| Chad McBride, Manager | Dan Lockhart, Senior Researcher | |
| Ryan Ranck, Associate | | |

aining (GMST)

Source: Lilly ICOS.

^aProduct team comprises both Lilly and ICOS members. The Lilly ICOS LLC Board of Managers oversees the activities of the product team (the eight-member board also includes Barbato, Clark, and Blum).

ED Prevalence for Different Age Groups Exhibit 5

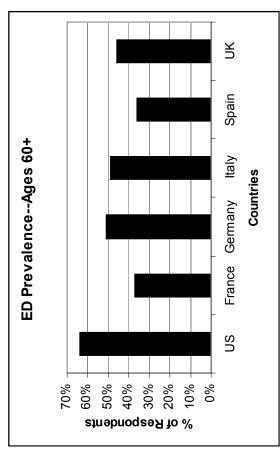


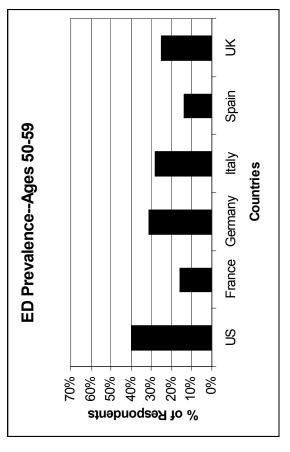
놀

Spain

France Germany Italy

Countries





Source: Lilly ICOS.

Purchased for use on the Marketing Theory and Practice, at King's Business School. Taught by Yusuf Oo, from 17-Jan-2202 to 9-Mar-2202. Order for F1752931.

Exhibit 6 Demographic Indicators of ED Patients

| Demographic Indicators | U.S. | France | Germany | Italy | Spain | U.K. |
|----------------------------|------|-----------|-----------|-------|-------|------|
| Age | | | | | | |
| Mean | 58.4 | 50.7 | 53.5 | 55.4 | 50.7 | 56.9 |
| Wear | 30.4 | 30.7 | 56.5 | 55.4 | 50.7 | 50.5 |
| | % | % | % | % | % | % |
| Employment | | | | | | |
| Employed full time | 50 | 61 | 54 | 54 | 68 | 40 |
| Employed part time | 4 | 5 | 3 | 6 | 10 | 4 |
| Student | <1 | <1 | 1 | 2 | 1 | 2 |
| Retired | 44 | 26 | 35 | 35 | <1 | 44 |
| Not currently employed | 2 | 8 | 7 | 3 | 22 | 10 |
| Marital Status | | | | | | |
| Single, never married | 7 | 12 | 10 | 12 | 15 | 7 |
| Married or living together | 80 | 77 | 73 | 74 | 75 | 80 |
| Widower | 2 | 2 | 3 | 6 | 3 | 2 |
| Divorced or separated | 12 | 10 | 14 | 8 | 7 | 11 |
| Sexual Partner | | | | | | |
| Yes | 86 | 92 | 85 | 91 | 86 | 87 |
| No | 15 | 8 | 15 | 9 | 14 | 13 |
| Attendance at religious | | | | | | |
| services | | | | | | |
| Every week (or almost) | 33 | Not Asked | Not Asked | 20 | 14 | 13 |
| Once or twice a month | 11 | Not Asked | Not Asked | 20 | 7 | 4 |
| Few times a year or less | 34 | Not Asked | Not Asked | 39 | 34 | 35 |
| Never | 21 | Not Asked | Not Asked | 20 | 45 | 49 |
| Education | | | | | | |
| Primary | 9 | 54 | 55 | 36 | 29 | 59 |
| Secondary | 24 | 29 | 11 | 42 | 39 | 17 |
| Post Secondary | 67 | 17 | 34 | 21 | 31 | 17 |
| Yearly Income | | | | | | |
| Low (<~\$25K) | 21 | 73 | 58 | 80 | 76 | 53 |
| Mid | 44 | 23 | 37 | 16 | 20 | 34 |
| High (>~\$60K) | 35 | 4 | 5 | 5 | 4 | 13 |

Source: Lilly ICOS.

Purchased for use on the Marketing Theory and Practice, at Ming's Business School. Taught by Yusuf Oc, from 17-Jan-2020 to 9-Mar-2020. Order ref F372391. sage permitted only within these parameters otherwise contact info@thecaseCentre.org

Exhibit 7a Physician Consulted

| Physician Consulted | U.S. (%) | France (%) | Germany (%) | Italy (%) | Spain (%) | U.K. (%) |
|---|-------------|---------------|----------------|--------------|------------------|-------------|
| Family doctor | 74 | 79 | 37 | 45 | 40 | 95 |
| Family doctor Urologist or men's specialist | 74 40 | 79 36 | 81 | 45 72 | 40 74 | 23 |
| Cardiologist | 40 | 11 | 4 | 3 | / - - | 5 |
| Psychiatrist | 2 | 16 | 6 | 4 | 5 | 2 |
| Internet doctor | 1 | 2 | <u></u> | | 1 | |

Exhibit 7b Key Drivers Influencing Treatment Seeking

| Key Drivers of Seeking Treatment | U.S. (%) | France (%) | Germany (%) | Italy (%) | Spain (%) | U.K. (%) |
|--|-------------|------------|----------------|--------------|--------------|-------------|
| | | | | | | |
| My spouse or sex partner | 43 | 50 | 36 | 29 | 51 | 49 |
| Newspaper or magazine article | 19 | 23 | 22 | 27 | 28 | 18 |
| TV, radio or movie commercial | 15 | 1 | 7 | 1 | 11 | 2 |
| A TV or radio show | 9 | 22 | 12 | 18 | 10 | 6 |
| A newspaper or magazine ad | 9 | 4 | 4 | 5 | 14 | 7 |
| A friend or relative | 8 | 10 | 7 | 14 | 13 | 7 |
| Something that was mailed to me | 8 | 2 | | 1 | 1 | 3 |
| A sex counselor or psychologist | 2 | 8 | 1 | 3 | 11 | 2 |
| Pharmacist | 2 | 1 | <1 | 4 | 9 | 4 |
| Telephone/information help line | <1 | 4 | | | 5 | 2 |
| The Internet | 1 | <1 | 3 | 2 | 6 | 2 |
| Sought treatment entirely on their own | 30 | 30 | 43 | 39 | 23 | 34 |

Source: Internal Lilly ICOS document.

Exhibit 8 Barriers to Seeking Treatment

| Barriers to Seeking Treatment—Ages 20-39 | U.S. (%) | France (%) | Germany (%) | Italy (%) | Spain (%) | U.K (%) |
|--|----------|------------|-------------|-----------|-----------|----------|
| Waiting to see if the condition will go away | 51 | 63 | 39 | 1 | 65 | 61 |
| Doesn't happen all that often | 46 | 29 | 47 | 20 | 31 | 39 |
| Embarrassed to talk about it | 43 | 35 | 15 | 20 | 16 | 09 |
| Don't want to take drugs for this condition | 16 | 31 | 35 | 20 | 48 | 4 |
| Afraid that underlying problem might be serious | 13 | 6 | 19 | : | 13 | 10 |
| Couldn't easily afford it | 13 | 6 | 9 | 1 | 10 | 6 |
| Condition is not that important to me | 11 | 18 | 18 | 20 | 6 | 6 |
| Don't believe that anything can be done about it | က | 23 | 2 | 1 | ; | 9 |
| Believe that the condition is a normal part of aging | 10 | 4 | 41 | 50 | - | 19 |
| Barriers to Seeking Treatment—Ages 40-49 | U.S. (%) | France (%) | Germany (%) | Italy (%) | Spain (%) | U.K. (%) |
| Waiting to see if the condition will go away | 35 | 65 | 44 | ; | 42 | 51 |
| Doesn't happen all that often | 49 | 53 | 43 | 63 | 59 | 40 |
| Embarrassed to talk about it | 27 | 47 | 32 | 80 | 21 | 20 |
| Don't want to take drugs for this condition | 12 | 47 | 12 | 32 | 28 | 2 |
| Afraid that underlying problem might be serious | 7 | 16 | 22 | : | 2 | 13 |
| Couldn't easily afford it | 14 | 80 | 4 | 27 | 24 | ; |
| Condition is not that important to me | = | 14 | 15 | ; | 2 | 22 |
| Don't believe that anything can be done about it | 6 | 9 | 13 | : | 2 | 17 |
| Believe that the condition is a normal nart of aging | 25 | 21 | 42 | 8 | 24 | 42 |

Exhibit 8 (continued)

| Barriers to Seeking Treatment—Ages 50–59 | U.S. (%) | France (%) | Germany (%) | Italy (%) | Spain (%) | U.K. (%) |
|--|----------|------------|-------------|-----------|-----------|----------|
| Waiting to see if the condition will go away | 43 | 64 | 46 | 31 | 39 | 23 |
| Doesn't happen all that often | 41 | 46 | 19 | 29 | 28 | 37 |
| Embarrassed to talk about it | 36 | 35 | 35 | 18 | 15 | 41 |
| Don't want to take drugs for this condition | 10 | 44 | 25 | 31 | 17 | 0 |
| Afraid that underlying problem might be serious | 6 | 10 | 20 | - | 1 | 13 |
| Couldn't easily afford it | က | - | က | - | - | o |
| Condition is not that important to me | 19 | 16 | 6 | 15 | 16 | 25 |
| Don't believe that anything can be done about it | 80 | 10 | 7 | 2 | 41 | 56 |
| Believe that the condition is a normal part of aging | 48 | 41 | 52 | 42 | 21 | 62 |
| Barriers to Seeking Treatment—Ages 60+ | U.S. (%) | France (%) | Germany (%) | Italy (%) | Spain (%) | U.K. (%) |
| Waiting to see if the condition will go away | 27 | 25 | 33 | ∞ | 20 | 23 |
| Doesn't happen all that often | 19 | 17 | 16 | 18 | 13 | 4 |
| Embarrassed to talk about it | 19 | 15 | 17 | 36 | 16 | 26 |
| Don't want to take drugs for this condition | 13 | 20 | 28 | 23 | 38 | 17 |
| Afraid that underlying problem might be serious | 12 | 7 | 17 | i | 4 | 4 |
| Couldn't easily afford it | 80 | - | 7 | ; | 9 | 12 |
| Condition is not that important to me | 16 | 40 | 23 | 18 | 22 | 27 |
| Don't believe that anything can be done about it | 19 | 21 | 12 | 13 | 7 | 21 |
| Believe that the condition is a normal part of aging | 47 | 78 | 69 | 87 | 43 | 89 |

Source: Lilly ICOS.

urchased for use on the Marketing Theory and Practice, at King's Business School.

Taught by Yusuf Oc, from 17-Jan-2020 to 9-Mar-2020. Order ref F372391.

age permitted only within these parameters otherwise contact info@thecasecentre.org

Exhibit 9a Payment for Viagra

| Payment for Viagra | U.S. (%) | France (%) | Germany (%) | Italy (%) | Spain (%) | U.K. (%) |
|--|-------------|---------------|----------------|--------------|--------------|-------------|
| Individual paid full cost | 46 | 81 | 90 | 90 | 90 | 40 |
| Costs were shared | 33 | | | 3 | 1 | 15 |
| Individual got it free | 18 | 19 | 10 | 6 | 10 | |
| National or private insurance paid full cost | 4 | | | | | 45 |

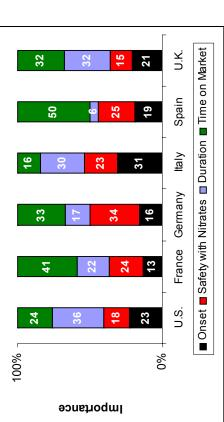
Exhibit 9b Where Respondents Got Viagra

| | U.S. | France | Germany | Italy | Spain | U.K. |
|---|------|--------|---------|-------|-------|------|
| Where Respondents Got Viagra | (%) | (%) | (%) | (%) | (%) | (%) |
| From a local drugstore | 67 | 41 | 68 | 38 | 58 | 74 |
| Directly from a doctor | 19 | 20 | 11 | 5 | 11 | 8 |
| From a mail-order drugstore | 6 | | | | | |
| From a drugstore that I don't usually use | 4 | 36 | 14 | 49 | 19 | 15 |
| Somebody got it for me | 2 | | 2 | 7 | 2 | |
| In another country | | 4 | 3 | 1 | 9 | |

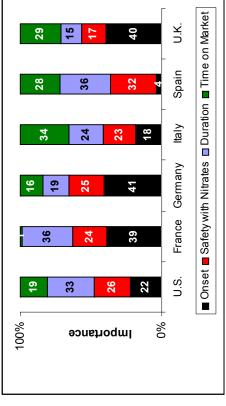
Source: Lilly ICOS.

Exhibit 10 Patient Conjoint Attribute Importance (by Viagra usage)

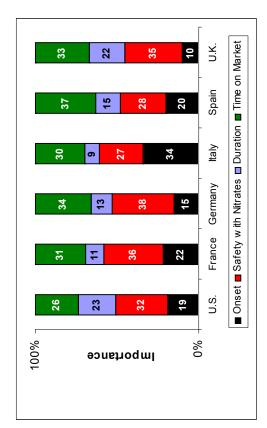
Current Viagra Users



Viagra Dropouts



Have Never Used Viagra



Source: Internal Lilly ICOS document.

Exhibit 11 Selected Financials—Eli Lilly, Pfizer, Bayer—1996–2000 (\$ millions)

| Company | Date | Net Sales | SGA ^a | R&D | Net Income | Net Income as % Sales |
|-----------|------|-----------|------------------|---------|----------------------|--------------------------|
| | | | | | | |
| Eli Lilly | 1996 | 7,346.6 | 3,181.4 | 1,189.5 | 1,523.5 | 21% |
| | 1997 | 8,517.6 | 3,696.4 | 1,382.0 | (385.1) ^b | |
| | 1998 | 9,236.8 | 4,397.2 | 1,738.9 | 2,097.9 | 23% |
| | 1999 | 9,912.9 | 4,541.2 | 1,783.6 | 2,721.0 | 27% |
| | 2000 | 10,862.2 | 5,246.8 | 2,018.5 | 3,057.8 | 28% |
| Pfizer | 1996 | 11,306.0 | 6,050.0 | 1,684.0 | 1,929.0 | 17% |
| | 1997 | 12,504.0 | 6,884.0 | 1,928.0 | 2,213.0 | 18% |
| | 1998 | 13,544.0 | 7,829.0 | 2,279.0 | 3,351.0 | 25% |
| | 1999 | 16,204.0 | 9,127.0 | 2,776.0 | 3,179.0 | 20% |
| | 2000 | 29,574.0 | 15,877.0 | 4,435.0 | 3,726.0 | 13% |
| Bayer | 1996 | 31,590.3 | 10,251.5 | 2,344.8 | 1,771.0 | 6% |
| - | 1997 | 30,571.8 | 9,893.8 | 2,203.2 | 1,634.6 | 5% |
| | 1998 | 32,923.8 | 10,938.2 | 2,351.3 | 1,893.8 | 6% |
| | 1999 | 25,370.4 | 8,653.1 | 2,156.0 | 2,016.0 | 8% |
| | 2000 | 27.915.2 | 10.414.1 | 2,236.2 | 1.704.9 | 6% |

Source: Standard & Poor's Compustat® data.

Exhibit 12 Pfizer Worldwide Human Pharmaceutical Revenue for Major Products (2000)

| Therapeutic Lines | Billions of Dollars |
|---------------------------------|---------------------|
| | |
| Cardiovascular Diseases | |
| Lipitor | \$5.0 |
| Norvasc | 3.4 |
| Infectious Diseases | |
| Zithromax | 1.4 |
| Diflucan | 1.0 |
| Central Nervous System Disorder | |
| Zoloft | 2.1 |
| Neurontin | 1.3 |
| Viagra | 1.3 |
| Celebrex | 1.2 |

Source: Pfizer 2000 Annual Report.

^aSales General & Administrative.

^bReflects \$2.4 billion noncash charge to adjust the carrying value of the long-lived assets of PCS's health-care management business.

| Country | 3/98 | 4/98 | 1/99 | 2/99 | 3/99 | 4/99 | 1/00 | 2/00 | 3/00 | 4/00 | 1/01 | 2/01 | 3/01 | 4/01 | 1/02 | CAGR |
|-----------------|-------|-------|-------|----------------|----------------|-------|-----------------|-------|-------|-------|----------------|--------|-------|-------|-------|-------|
| United States | 157.7 | 144.6 | 147.3 | 164.4 | 156.7 | 175.2 | 183.1 | 193.5 | 201.1 | 202.7 | 216.8 | 214.7 | 221.3 | 246.5 | 238.0 | 16.4% |
| United Kingdom | 6.0 | 3.3 | 4.8 | 6.5 | 9.5 | 10.2 | 10.1 | 10.6 | 11.4 | 12.1 | 12.3 | 13.2 | 14.4 | 15.3 | 14.5 | 26.3 |
| Germany | 0.9 | 11.2 | 9.8 | 10.5 | 12.0 | 11.8 | 10.1 | 10.5 | 11.0 | 11.4 | 11.7 | 11.8 | 11.8 | 12.4 | 11.7 | 3.6 |
| Italy | ; | 9.6 | 4.6 | 5.4 | 6.3 | 7.2 | 6.9 | 9.7 | 7.8 | 8.1 | 9.5 | 9.5 | 9.0 | 9.5 | 9.2 | 20.6 |
| France | ; | 5.9 | 4.3 | 4.3 | 4.3 | 4.3 | 4.1 | 4.7 | 2.0 | 4.9 | 5.4 | 9.6 | 5.4 | 5.5 | 5.9 | 14.8 |
| Spain | 1 | 3.1 | 2.2 | 5.6 | 3.0 | 3.1 | 3.1 | 3.5 | 3.6 | 4.0 | 4.4 | 4.7 | 4.4 | 2.0 | 4.8 | 26.6 |
| Russian Fed. | ; | 0.2 | 0.3 | 0.5 | 0.5 | 9.0 | 0.7 | 0.5 | 6.0 | | 1.2 | 12 | 1.4 | 1.4 | 1.3 | 51.8 |
| Finland | ł | 1.9 | 1.4 | 1.6 | 1.5 | 1.9 | 1.6 | 1.7 | 1.6 | 1.8 | 1.9 | 2.0 | 2.0 | 2.2 | 2.0 | 11.5 |
| Switzerland | 2.1 | 1.7 | 1.4 | 1.5 | 1.5 | 1.6 | 1.4 | 1.5 | 1.5 | 1.6 | 1.7 | 2.0 | 1.9 | 2.1 | 1.9 | 14.7 |
| Netherlands | 0.1 | 1.0 | 1.0 | 1.0 | Ξ: | 1.3 | 1.3 | 1.4 | 4.1 | 1.4 | 1.5 | 1.6 | 1.5 | 1.6 | 1.6 | 15.8 |
| Belgium | ŀ | Ξ: | | 1.2 | 1.3 | 1.5 | 1.3 | 1.4 | 1.3 | 1.4 | 1.5 | 1.6 | 1.6 | 1.7 | 1.6 | 10.7 |
| Norway | 1 | 9.4 | 6.0 | 0.8 | 6.0 | Ξ: | 6.0 | 1.0 | 1.0 | | - - | 1.2 | 1.2 | 1.4 | 1.3 | 17.4 |
| Austria | ŀ | Ξ: | 6.0 | 6.0 | 1.0 | Ξ: | 6.0 | 1.0 | 1.0 | | 1.2 | 1.2 | 1.2 | 1.3 | 1.3 | 13.2 |
| Greece | ł | ł | 0.1 | 0.5 | 9.0 | 9.0 | 0.7 | 0.7 | 0.7 | 0.7 | 6.0 | 1.0 | Ξ | Ξ: | Ξ: | 33.9 |
| Hungary | 1 | 1 | 0.7 | 9.0 | 9.0 | 0.7 | 0.7 | 0.7 | 0.8 | 6.0 | 6.0 | 6.0 | Ξ | 1.2 | 1.2 | 30.1 |
| Israel | 0.2 | 0.5 | 0.8 | 0.7 | 1.2 | 1.2 | 1.3 | 1.4 | 1.4 | 1.3 | 1.3 | 1.2 | 1.2 | Ξ. | 1.0 | 1.1 |
| Turkey | ; | ; | ; | 0.4 | 0.5 | 1.0 | 1.5 | 2.2 | 5.6 | 3.1 | 2.2 | 2.2 | 2.7 | 1.8 | 1.8 | 58.1 |
| Canada | 1 | 1 | 1.9 | 5.1 | 4.8 | 6.3 | 6.2 | 7.2 | 9.7 | 8.1 | 7.5 | 9.8 | 9.0 | 8.6 | 9.1 | 27.7 |
| Mexico | 1.8 | 2.2 | 3.1 | 3.3 | 3.8 | 4.8 | 9.9 | 6.5 | 7.2 | 8.2 | 8.9 | 9.6 | 9.5 | 10.8 | 10.8 | 47.8 |
| Brazil | 0.9 | 7.2 | 5.1 | 9.9 | 6.5 | 7.2 | 7.9 | 9.5 | 11.4 | 12.1 | 12.1 | 12.5 | 12.2 | 12.8 | 13.6 | 37.1 |
| Venezuela | 0.5 | 6.0 | 1.0 | Ξ. | 1.3 | 1.5 | 1.6 | 2.0 | 2.1 | 2.7 | 5.6 | 3.1 | 3.1 | 3.7 | 3.5 | 56.1 |
| Central America | 0.1 | 0.1 | 0.4 | 0.5 | 9.0 | 0.7 | 0.7 | 8.0 | 9.0 | 6.0 | 1.0 | 1.0 | 1.0 | Ξ. | Ξ | 29.6 |
| Puerto Rico | 0.8 | 1.0 | 1.2 | - : | - . | 1.5 | 1.5 | 1.5 | 1.7 | 2.0 | 1.9 | 1.8 | 2.0 | 2.3 | 0.0 | 24.0 |
| Japan | ; | 1 | 11.2 | 10.9 | 10.2 | 10.9 | 9.4 | 11.8 | 12.1 | 13.6 | 10.7 | 12.4 | 12.2 | 14.0 | 11.4 | 6.6 |
| Taiwan | ; | : | 0.7 | 2.8 | 2.3 | 2.3 | 5.6 | 3.0 | 5.9 | 3.2 | 3.3 | 3.8 | 3.1 | 4.2 | 3.9 | 22.5 |
| Korea | : | ; | ; | : | ; | 1.6 | 1 .ა | 2.0 | 2.8 | 3.2 | 3.4 | 3.3 | 3.5 | 4.1 | 4.6 | 16.6 |
| Malaysia | ; | 1 | ; | 1.0 | 1.2 | 1.2 | | 1.2 | 1.3 | 1.2 | 1.3 | 5. | 1.2 | 1.3 | 1.2 | 6.5 |
| Australia | 2.0 | 2.4 | 2.2 | 2.5 | 2.7 | 3.0 | 5.9 | 5.9 | 3.1 | 3.2 | 5.8 | 3.4 | 3.7 | 4.0 | 3.7 | 15.5 |
| Saudi Arabia | ; | ; | ; | 1.6 | 2.7 | 3.1 | 3.5 | 3.5 | 4.6 | 4.2 | 2.0 | 5.1 | 5.2 | 5.2 | 2.8 | 39.8 |
| Poland | ; | : | ; | 9.0 | 0.8 | 0.7 | 0.7 | 0.7 | 0.8 | 0.8 | 0.8 | 1.0 | 1.0 | 1.0 | 1.0 | 19.5 |
| Czech Republic | ; | ; | 9.0 | 0.4 | 0.5 | 0.5 | 0.5 | 9.0 | 0.5 | 9.0 | 9.0 | 9.0 | 0.7 | 0.8 | 0.7 | 21.4 |
| New Zealand | ; | 9.0 | 0.4 | 9.0 | 0.7 | 9.0 | 6.0 | 0.7 | 0.8 | 1.6 | 6.0 | 6.0 | 9.0 | 0.7 | 0.7 | 1.8 |
| Hong Kong | ; | 1 | 9.4 | 0.4 | 0.5 | 0.5 | 9.0 | 0.5 | 9.0 | 0.5 | 8.0 | 9.0 | 0.7 | 9.0 | 9.0 | 7.2 |
| All Other | 3.0 | 6.5 | 7.0 | 8.1 | 9.1 | 6.6 | 11.2 | 10.1 | 11.0 | 10.8 | 11.9 | 11.7 | 12.2 | 12.2 | 11.5 | 11.5 |
| Total | 176.1 | 202.3 | 216.8 | 249.0 | 251.0 | 280.7 | 288.9 | 308.4 | 325.4 | 335.6 | 350.7 | 356.1 | 363.8 | 399.7 | 383.8 | 18.6 |
| | | | | | | | | | | | | | | | | |

Source: Adapted from IMS Health data.